GROOTBOS

a world leader of sustainable and responsible ecotourism

INSPIRATIONAL a story by Evolution LOOKBOOK






Dear Michael, Sean, Tinneke and team Grootbos.

Thank you for the opportunity to transfer your narrative onto textiles. It has been an honor to see your passion and commitment in embracing and protecting this spectacular biosphere.

Herewith a reflection on the process of creating your textiles.

How the moon aligned – a month prior to receiving the call from Grootbos to come and look at potential developments, a friend dropped off this beautiful book by Antjie Krog. The morning after Tinneke contacted us I opened the book for the first time and discovered this poem about the Milkwood Faisries.



MILKWOOD FAIRIES

If you look carefully you'll see them asleep in the branches of the Milkwood tree.


Back to back, snug in a cleft, stretched on a leaf they sleep but don't fall from the Milkwood tree.

And if you look harder you'll glimpse the moon as it blooms and it bleeds in the Milkwood tree

> how it swells, how it shifts from the earth as it lifts as the fairies awake in the Milkwood tree.

See their wings how they shake, see how lightly they land on the moon-white sand under the Milkwood tree.

Antjie Krog, Ingrid de Kock and illustration by Fiona Moodie



Our journey started on the 10th of February 2022

A full moon was present.

The passion and commitment of team Grootbos ignited our dream to create bespoke products that narrates the story of one man's vision, and the people he inspired to become a world leader in sustainable and responsible ecotourism.

Thank you team Grootbos for allowing us into your space. Thank you for allowing us to apply all our textile development techniques into your space.

I has been an honor and an absolute joy to work with all of you.

Love Amanda, Xander, Megan, Khulekani and Seeng.

The Evolution Team



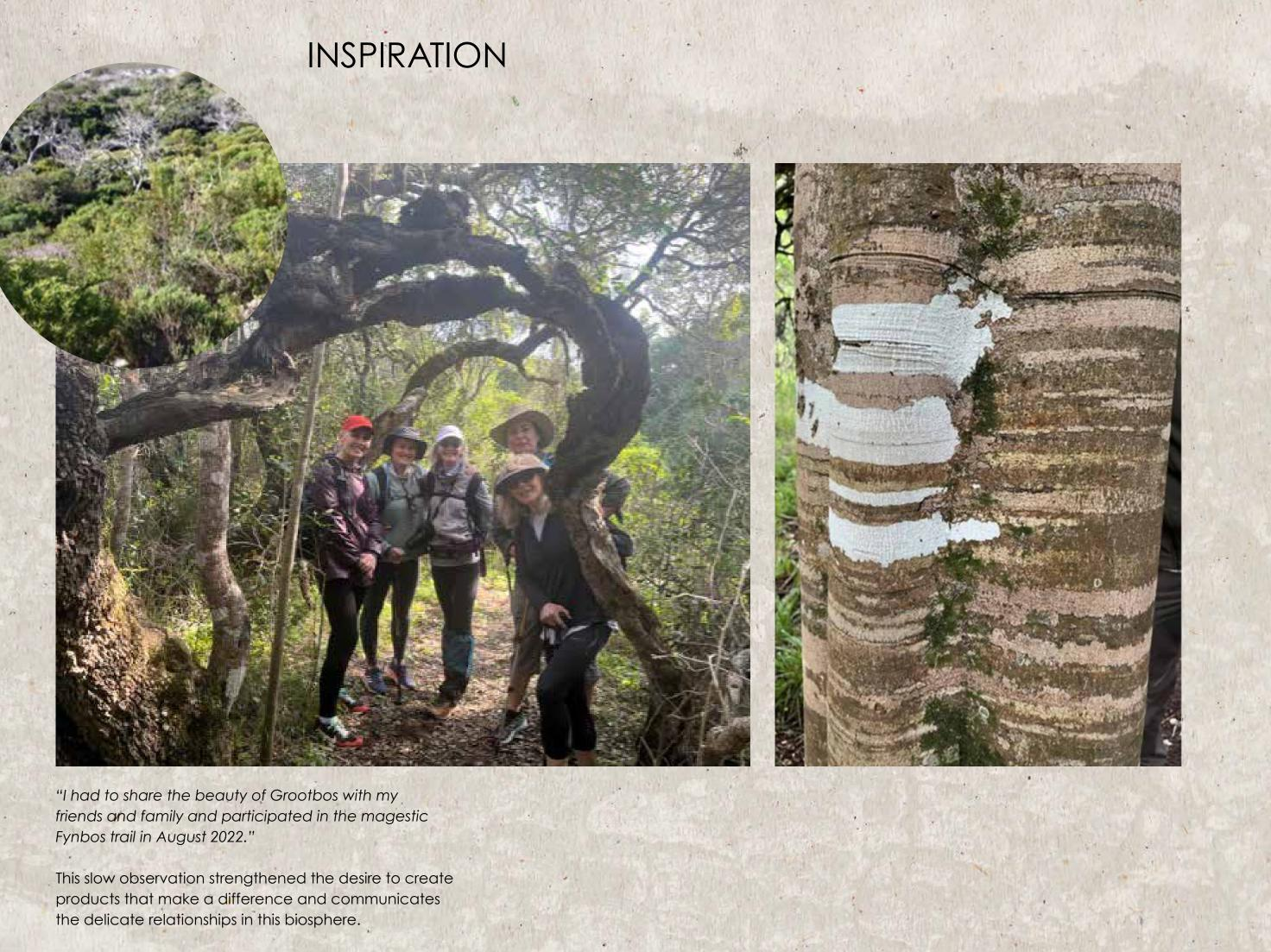
GARDEN LODGE



INSPIRATION

Tinneke approached us at the end of January 2022 to assist with the textile development for Garden Lodge and Forest Lodge – her gentle nature and love of Grootbos resonated with our mission to create for a reason.








We added large scale visuals of pressed sea algae adding hand painted indigo tones to reflect the beautiful ocean view. The pressed specimens come from a book published in 1910 by William Tyson.



We added textured embroidered cushions reflecting San childrens drawings dating back to 1880.

Embracing the San and Khoi heritage in the area.We added acid yellow in the embroideries to add an accent to the space.




A large jacquard wall art was created to fit into the foyer. The indigo dip and rust hand embroidery reflected the colours used in tiled wall in the main reception. San drawings were mirrored in the weave of Linen, Bamboo and cotton.



THE PROCESS



Evolutions team add in pleats and embroidery to the wall art panel.



Reflecting the rust shades of the salvias in the gardens and the water lily in the pond at Garden Lodge

MOSS ROOMS

The rooms in Garden lodge inspired by the greens and Ochres found in the Milkwood forest and fynbos





RUST ROOMS

WALL ART – GARDEN LODGE.

The Pressed sea algae visual theme was continued into the rooms.


We were astounded by the beauty of these sea warriors ,we felt that we needed to celebrate not only the immediate surroundings of Garden Lodge but the beauty of the Ocean and the species within her.

Hand embroidery was added to create texture.













Seeng works precisely with each hand-stitch detail on our wall art, all works created by her.







FOREST LODGE



neke brief Colou








INSPIRATION

Fynbos drives with the talented team of guides

Fynbos guides explaining the importance of the relationship between ants and proteas. The magic that occurs after a fire and the importance of smoke and wind in loosening the seeds.



Protea Bos embroideries in bespoke colours

Each visit showed a new spectrum of colours and fynbos.

INSPIRATION

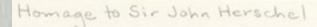
In 1842, Herschel invented the cyanotype. The cyanotype process uses light-sensitive iron salts produced by brushing solutions of ferric ammonium citrate and potassium ferricyanide, also known as Prussian blue, onto paper, which is then dried in the dark.

English botanical artist, collector and photographer Anna Atkins was the first person to illustrate a book with photographic images.

Her nineteenth-century cyanotypes used light exposure and a simple chemical process to create impressively detailed blueprints of botanical specimens.

Initially she was trained as an English botanist and discovered photography as a means to document botanical specimens for a scientific reference book, entitled 'British Algae: Cyanotype Impressions'.

KLINKHARDT



Beverly Wilges

14







Using dried protea branches for Cyonotypes

We furthet developed a Jacquard inspired by Celtis Africana dip dyed and used as ottomans in Villa 1 and the champagne lounge in Forest Lodge



The **Brunsvigia Orientalis** life span was monitored on our regular visits to Grootbos, the Cyonotype design was digitally programmed to create the jacquard throws in Forest lodge. Combining Linen, Cotton and Bamboo.



A couple of years ago Evolution won the 100% design award for our large Cyanotype panels printed by using the technique Herschel and Atkins developed in the mid 1880's.

We wanted to use this same technique to capture the Brunsvigia Orientalis we collected at Grootbos. Here the print process is in process: pre treated photographic paper exposed to the Sun with Brunsvigia specimen creating shadows.









TRACKING


There are basically two kinds of tracking, where the success of one depends on the success of the other.

The first Cognitive or outer tracking, where the spoor of the animal is identified and then followed, one step at a time until the animal is found.

The other INTUITIVE or inner tracking, where the spoor of the animal is identified and the tracker becomes the animal, moving to where the animal would have gone finding it...waiting for the tracker,

Ian Mcullem


Thank you team Grootbos for leading our tracks to you.


















ACCESORIES

Exposure to the Grootbos entemology department was a life changing experience.

To observe the magic and design of these spectacular pollinators under a microscope was the magic required to create a range of 9 guest towels reflecting some of Grootbos's Insects. This evolved into towels being created for deck chairs and waffle throws for the stores and use on single beds in the villa's. A beautiful add on to the existing assortment of bespoke Gin's, Body products, teas and champagne.
















A poem written by my Grand mother in 1935. This might not be the Karoo but the sentiment of walk with me was even more relevant on your fynbos trail.

.

MATERS.

Soek vir jou 'n knapsak, soos die een aan my sy Kry vir jou 'n kierie en kom wandel saam met my. Langs die klip'rige paaie, deur ou bokkies vasgetrap, War goud-geel doringbome. skelmpies an ons krap. Verby die ou Karoobos, so dapper en so taai, Oor kleurvol, sterke rotse, met bob'jaantou vasgedraai Kom saam; tot op die toppunt sal ek jou veilig lei, Dan roep ons altwee hardop: "Suid-Afrika vir my!"

Bella Traas - 1936



